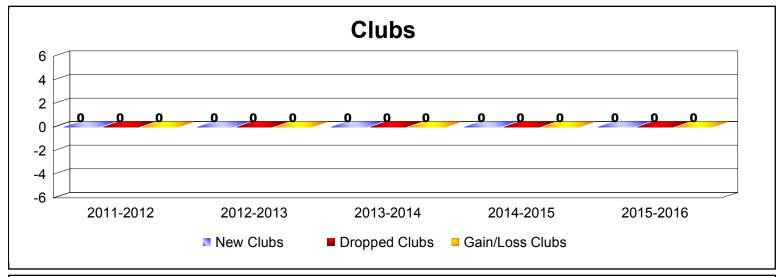
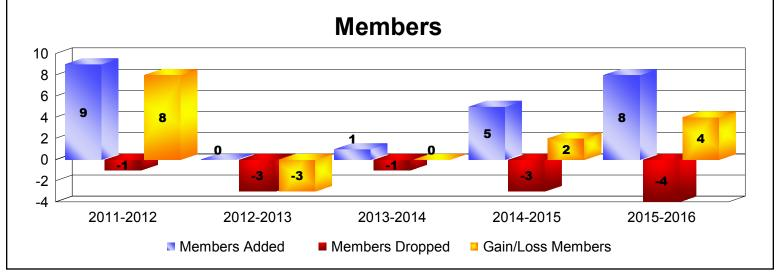
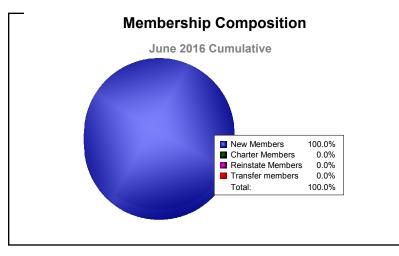
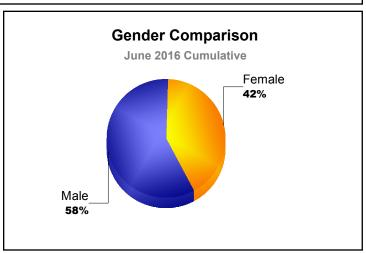
Year	New Clubs	Dropped Clubs	Gain/ Loss Clubs	New Members	Charter Members	Reinstate Members	Transfer Members	Total Member Added	Total Members Dropped	Gain/ Loss Members
2011-2012	0	0	0	8	0	0	1	9	-1	8
2012-2013	0	0	0	0	0	0	0	0	-3	-3
2013-2014	0	0	0	1	0	0	0	1	-1	0
2014-2015	0	0	0	5	0	0	0	5	-3	2
2015-2016	0	0	0	8	0	0	0	8	-4	4
Average	0	0	0	4	0	0	0	5	-2	2





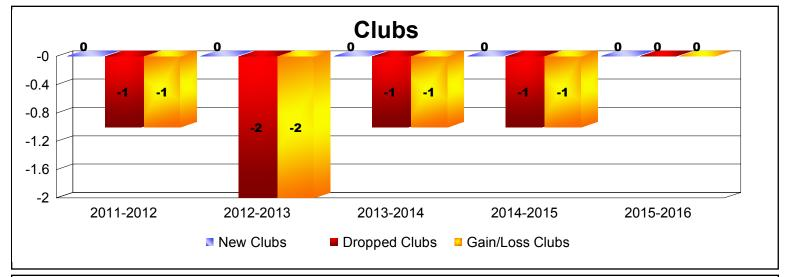


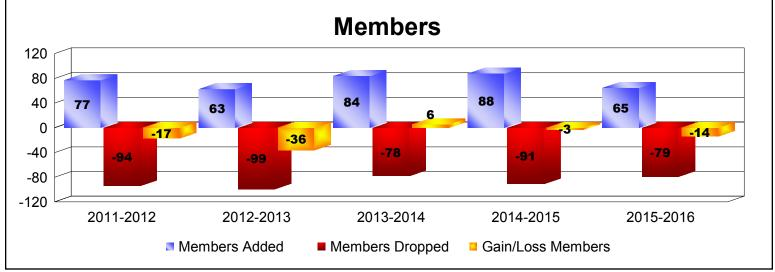


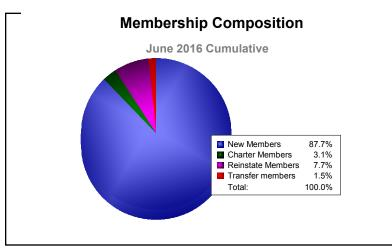
MBR0065 Page 1 of 2 9/15/2016 10:46:31AM

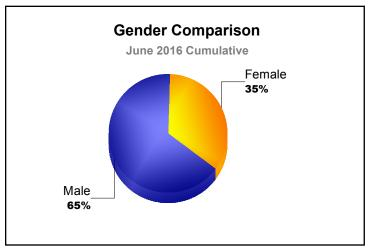
District U 3 QUEBEC As of June 2016 Cumulative

Year	New Clubs	Dropped Clubs	Gain/ Loss Clubs	New Members	Charter Members	Reinstate Members	Transfer Members	Total Member Added	Total Members Dropped	Gain/ Loss Members
2011-2012	0	-1	-1	69	0	4	4	77	-94	-17
2012-2013	0	-2	-2	60	0	0	3	63	-99	-36
2013-2014	0	-1	-1	77	0	2	5	84	-78	6
2014-2015	0	-1	-1	84	0	4	0	88	-91	-3
2015-2016	0	0	0	57	2	5	1	65	-79	-14
Average	0	-1	-1	69	0	3	3	75	-88	-13









MBR0065 Page 2 of 2 9/15/2016 10:46:31AM